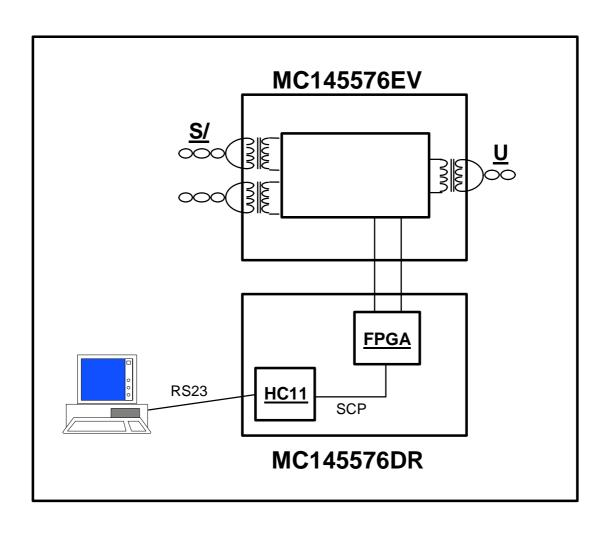
MC145576EVK

Advance Information

ISDN Single chip NT1 Transceiver Evaluation Kit





Frees<u>cale Semisonduct</u>or, Inc.

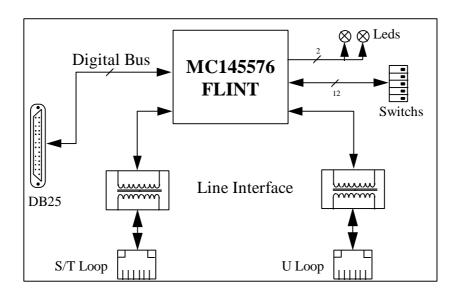
I. Introduction

The MC145576EVK board has been designed to demonstrate and evaluate the Motorola single chip NT1 solution based on the FLINT (MC145576).

The MC145576 is configured by default to work in a standard NT1 mode (see section III), this configuration can be changed to provide a terminal access to the MC145576 which is required for the SMART NT1 applications (see section IV). This terminal access can be IDL/SCP or GCI.

The MC145576EVK board is powered by an external 5V power supply, there is no power feeding circuitry which recovers the power from the U line. Another connector can be used to provide +40V power supply down to the TE through the S/T line (+40V and +5V power supplies have separated grounds).

II. MC145576EVK Block Diagram



III. MC145576 in NT1 mode

In the NT1 mode, as there is no terminal access required and where the minimum possible power consumption is desired, the MC145576 will provide a U and S/T analog interfaces and some configuration and indication pins.

Switchs configuration:

CLK_SEL no function ENO_L OFF (logic high)

LED2 ON LED1 ON

CLASS/ECHOIN no function

FIX

For More Information On This Product,

Go to: www.freescale.com

IDL/GCI	FreescatenSemiconductor, Inc.
DRQ_AR	OFF see note
PS1	OFF PS1=1, ON PS1=0
PS2	OFF PS2=1, ON PS2=0
Pulse 1	OFF /Pulse1=1, ON /Pulse1=0
Pulse 2	OFF /Pulse2=1, ON /Pulse2=0

Note: If Activation Request DRQ_AR need to be used, ENO_L should be switch ON.

IV. FLINT in Smart NT1 mode

In the Smart NT1 mode, the terminal access is required. This terminal access, plus some control and indication signals, are available on a DB25 connector (P1).

Switchs configuration:

CLK_SEL	OFF 2.048 MHz , ON 512 KHz
ENO_L	ON (logic low)
LED2	depending on the mode selected
LED1	depending on the mode selected
CLASS/ECHOIN	depending on the mode selected
FIX	OFF Fix mode, ON Adaptative mode
IDL/GCI	OFF IDL/SCP mode, ON GCI mode
DRQ_AR	depending on the mode selected
PS1	depending on the mode selected
PS2	depending on the mode selected
Pulse 1	depending on the mode selected
Pulse 2	depending on the mode selected

Note: OFF applies a logic high, ON applies a logic low.

Motorola has designed a board (based on the HC11 and a FPGA) and software (on PC) which can be directly connected to the MC145576EVK board. This board (MC145576DRV) which works only in IDL/SCP mode, provides quick access to the internal registers and gated clocks.

V. Getting Started

Jumpers configuration:

JP8: jumper to short circuit the C13 capacitor.

JP9: jumper to terminate the S/T loop transmit path with an 100 Ohms resistor. JP10: jumper to terminate the S/T loop receive path with an 100 Ohms resistor.

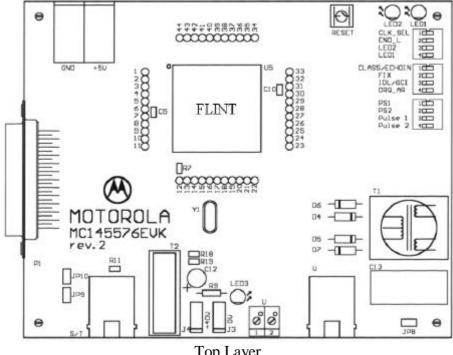
Getting Started

Configure the MC145576 according the mode choosen, then switch on the +5V power supply and reset the MC145576. The board is ready.

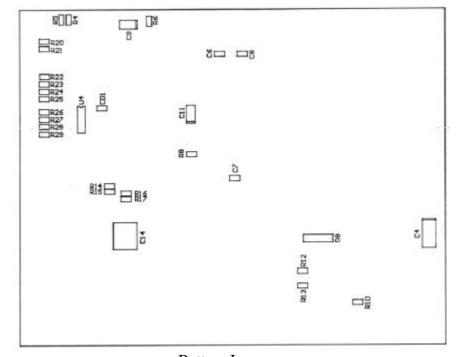
VI. Reference Manuals

- * MC145576 FLINT **Freescale**(**Semiconductor**, Inc.
- * MC145574 S/T Interface User's Manual (MC145574/D).
- * MC145572 U Interface User's Manual (MC145572/D).
- * CCITT I.430 Specification.
- * ETSI ETR 300 012 Specification.
- * ETSI ETR 080 Specification.
- * GCI Interface document writen by Alcatel, Italtel, GPT and Siemens.

VII. MC145576EVK Layout



Top Layer



Bottom Layer

Freescale Semiconductor, Inc.

Home Page:

www.freescale.com

email:

support@freescale.com

USA/Europe or Locations Not Listed:

Freescale Semiconductor Technical Information Center, CH370 1300 N. Alma School Road Chandler, Arizona 85224 (800) 521-6274 480-768-2130

support@freescale.com

Europe, Middle East, and Africa:

Freescale Halbleiter Deutschland GmbH Technical Information Center

Schatzbogen 7

81829 Muenchen, Germany

+44 1296 380 456 (English)

+46 8 52200080 (English)

+49 89 92103 559 (German)

+33 1 69 35 48 48 (French)

support@freescale.com

Japan:

Freescale Semiconductor Japan Ltd. Headquarters ARCO Tower 15F 1-8-1, Shimo-Meguro, Meguro-ku Tokyo 153-0064, Japan 0120 191014 +81 2666 8080 support.japan@freescale.com

Asia/Pacific:

Freescale Semiconductor Hong Kong Ltd. Technical Information Center 2 Dai King Street Tai Po Industrial Estate, Tai Po, N.T., Hong Kong +800 2666 8080

support.asia@freescale.com

For Literature Requests Only: Freescale Semiconductor Literature Distribution Center

P.O. Box 5405 Denver, Colorado 80217 (800) 441-2447

303-675-2140 Fax: 303-675-2150

LDCForFreescaleSemiconductor

@hibbertgroup.com

Information in this document is provided solely to enable system and software implementers to use Freescale Semiconductor products. There are no express or implied copyright licenses granted hereunder to design or fabricate any integrated circuits or integrated circuits based on the information in this document. Freescale Semiconductor reserves the right to make changes without further notice to any products herein. Freescale Semiconductor makes no warranty, representation or guarantee regarding the suitability of its products for any particular purpose, nor does Freescale Semiconductor assume any liability arising out of the application or use of any product or circuit, and specifically disclaims any and all liability, including without limitation consequential or incidental damages. "Typical" parameters which may be provided in Freescale Semiconductor data sheets and/or specifications can and do vary in different applications and actual performance may vary over time. All operating parameters, including "Typicals" must be validated for each customer application by customer's technical experts. Freescale Semiconductor does not convey any license under its patent rights nor the rights of others. Freescale Semiconductor products are not designed, intended, or authorized for use as components in systems intended for surgical implant into the body, or other applications intended to support or sustain life, or for any other application in which the failure of the Freescale Semiconductor product could create a situation where personal injury or death may occur. Should Buyer purchase or use Freescale Semiconductor products for any such unintended or unauthorized application, Buyer shall indemnify and hold Freescale Semiconductor and its officers, employees, subsidiaries, affiliates, and distributors harmless against all claims, costs, damages, and expenses, and reasonable attorney fees arising out of, directly or indirectly, any claim of personal injury or death associated with such unintended or unauthorized use, even if such claim alleges that Freescale Semiconductor was negligent regarding the design or manufacture of the part.

